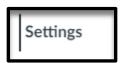
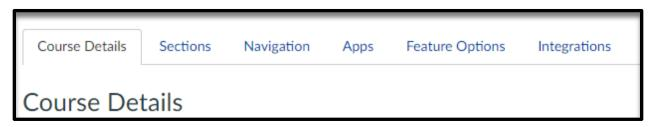
Enabling a Course Tool:

Within your course, click on Settings:



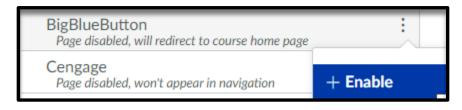
Click Navigation at the top:



Locate the tool that you are wanting to enable, click on the three dots:



Click Enable:



Click Save at the bottom:

